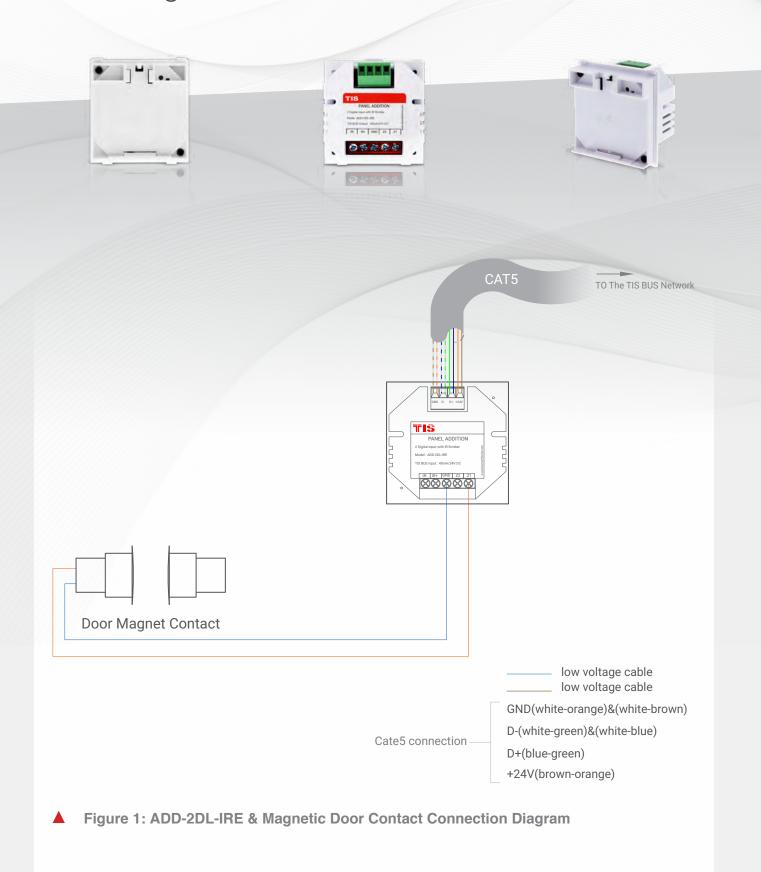


2 Digital Inputs with External Infrared Emitter

Product Diagrams V 1.2

Model: ADD-2DL-IRE

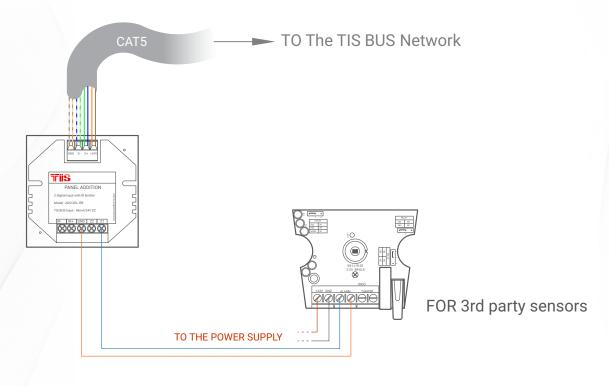


2 Digital Inputs with External Infrared Emitter

Model: ADD-2DL-IRE







low voltage cable
low voltage cable
low voltage cable
low voltage cable

GND(white-orange)&(white-brown)

D-(white-green)&(white-blue)

D+(blue-green)
+24V(brown-orange)

low voltage cable

▲ Figure 2: ADD-2DL-IRE & 3rd Party Sensor Connection Diagram

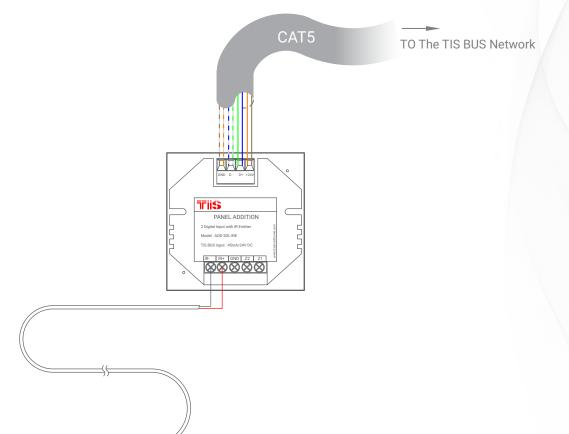


2 Digital Inputs with External Infrared Emitter

Model: ADD-2DL-IRE







TIS IR Emitter probe

GND(white-orange)&(white-brown)

D-(white-green)&(white-blue)

D+(blue-green)

+24V(brown-orange)

Figure 3: ADD-2DL-IRE Configuration Diagram

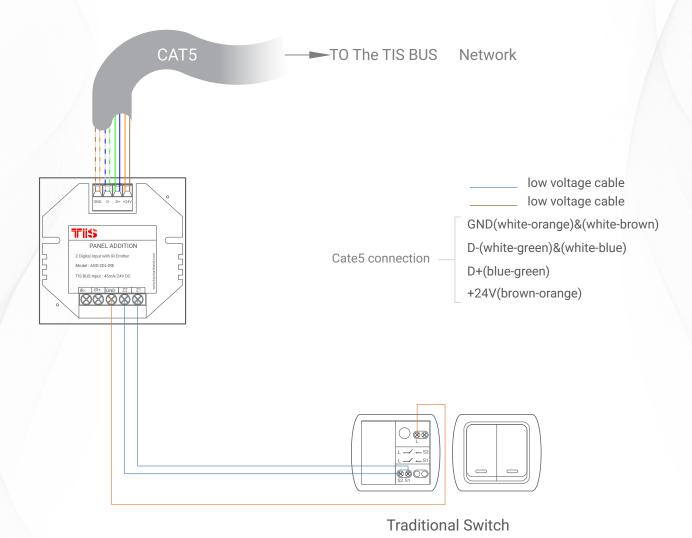


2 Digital Inputs with External Infrared Emitter

Model: ADD-2DL-IRE







▲ Figure 4: ADD-2DL-IRE & Traditional Switch Connection Diagram



2 Digital Inputs with External Infrared Emitter

Model: ADD-2DL-IRE





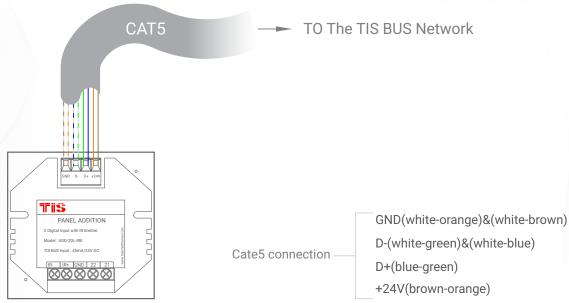


Figure 5: ADD-2DL-IRE & Bus Connection Color Coding

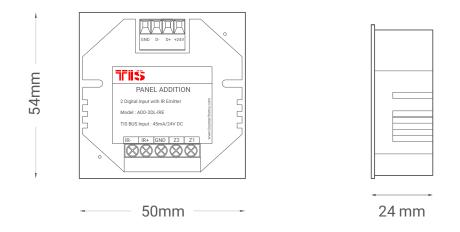


Figure 6: ADD-2DL-IRE Dimensions Diagram

