

TIS 4-ZONE DRY INPUT

4 Digital Inputs

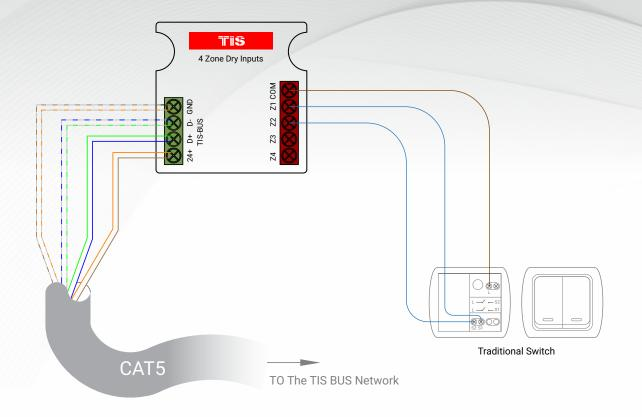
Product Diagrams V 1.2

Model: TIS-4DL-IN









low voltage cable
low voltage cable

GND(white-orange)&(white-brown)

D-(white-green)&(white-blue)

D+(blue-green)

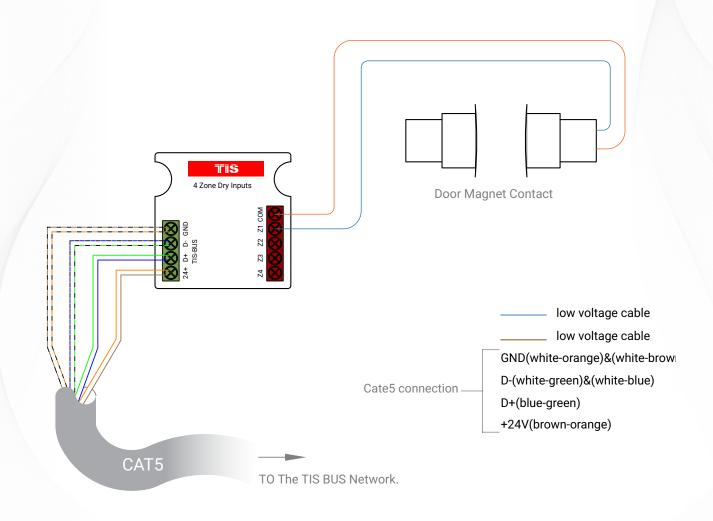
+24V(brown-orange)

▲ Figure 1: Traditional Switch Connection Diagram

TIS 4-ZONE DRY INPUT 4 Digital Inputs

Model: TIS-4DL-IN





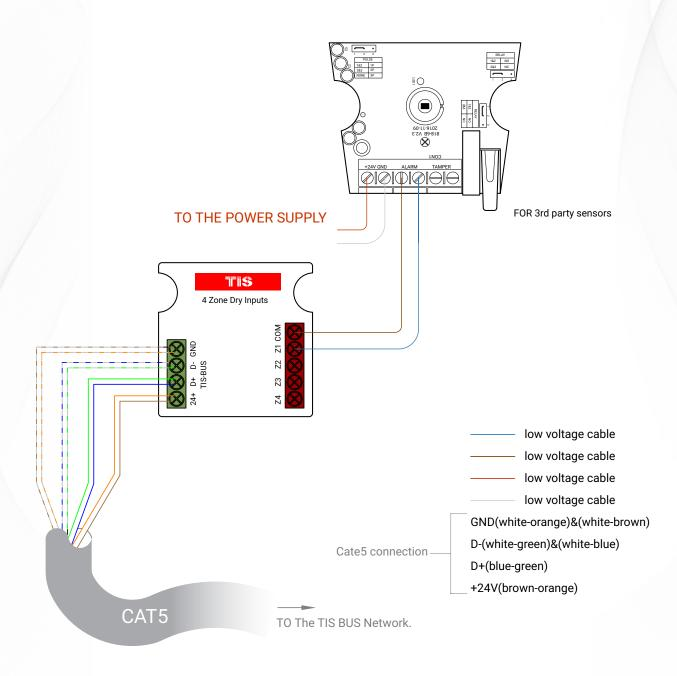
▲ Figure 2: 4-Zone Dry Input & Magnetic Door Contact Connection



TIS 4-ZONE DRY INPUT 4 Digital Inputs

Model: TIS-4DL-IN





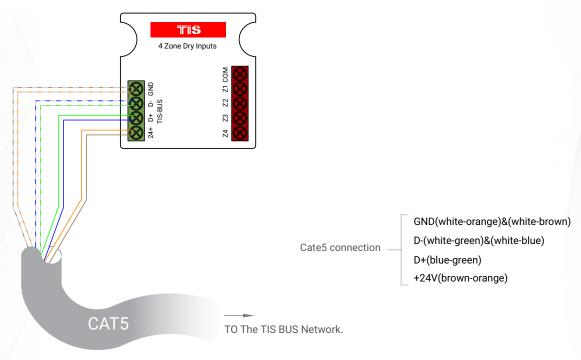
▲ Figure 3: 3rd Party Sensor Connection Diagram



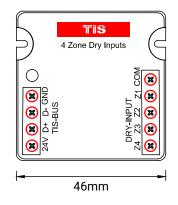
TIS 4-ZONE DRY INPUT 4 Digital Inputs

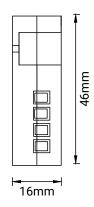
Model: TIS-4DL-IN





▲ Figure 4: BUS Connection Color Coding





▲ Figure 5: Module Dimensions

