

#### **TIS TITANIA 3GANG**

Touch Panel

Product Diagrams V 1.2

Model: TIT-3G-BUS-S





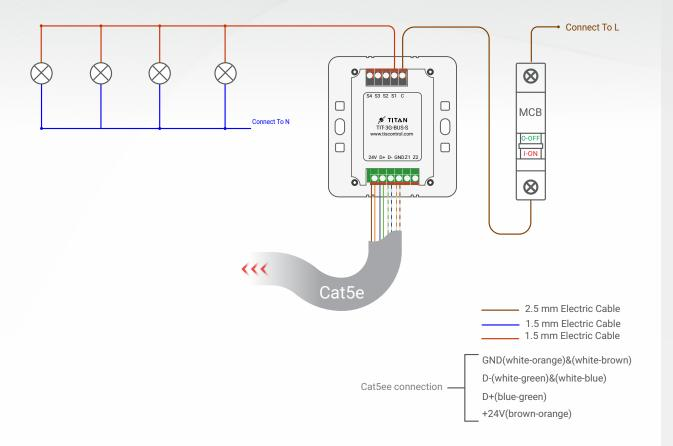


Figure 1: TIT-3G-BUS-S & Lights Connection Diagram

Model: TIT-3G-BUS-S





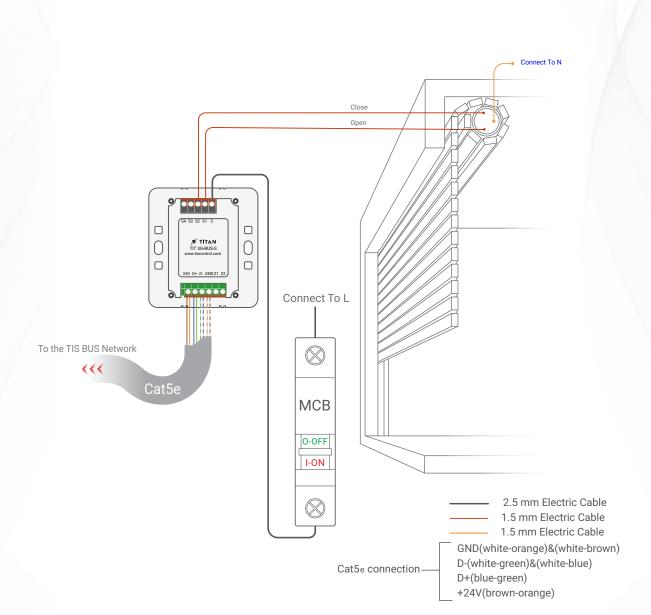


Figure 2: TIT-3G-BUS-S & Motors Connection Diagram



Model: TIT-3G-BUS-S





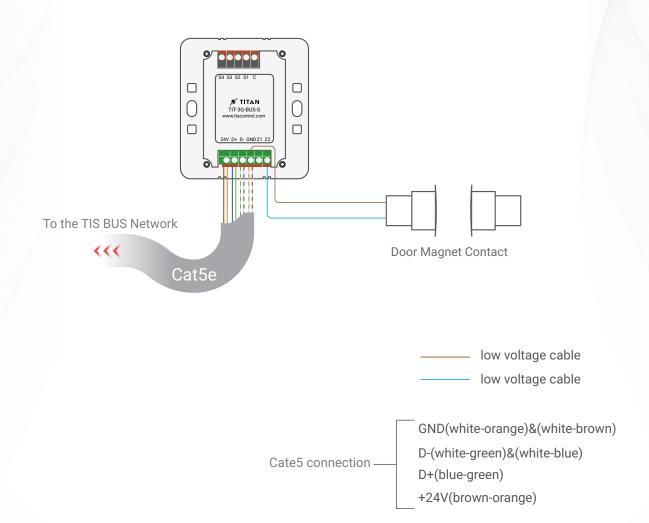


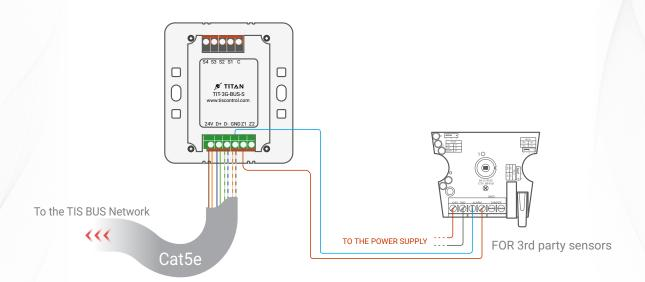
Figure 3: TIT-3G-BUS-S & Magnetic Door Contact Connection Diagram



Model: TIT-3G-BUS-S










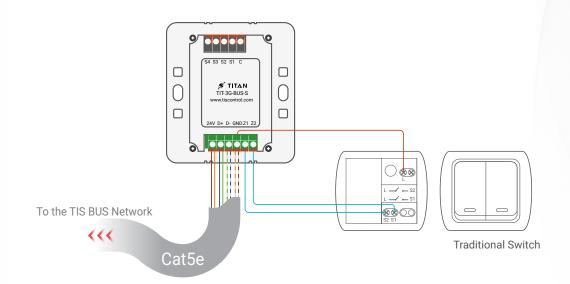
Figure 4: TIT-3G-Bus-S & 3rd Party Sensor Connection Diagram



Model: TIT-3G-BUS-S







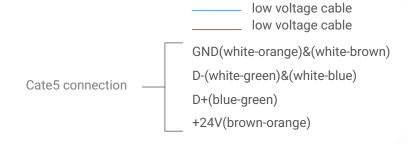


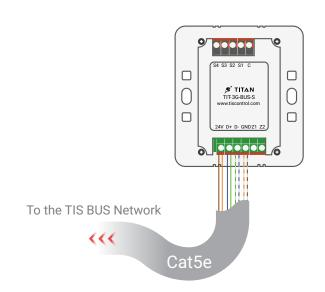
Figure 5: TIT-3G-Bus-S & Traditional Switch Connection Diagram



Model: TIT-3G-BUS-S










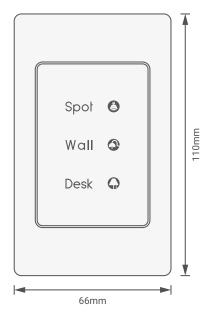
Figure 6: TIT-3G-BUS-S Module's Bus Connection Color Coding

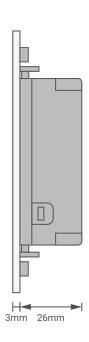


Model: TIT-3G-BUS-S









▲ Figure 7: TIT-3G-Bus-S Module's Dimension Diagram

