

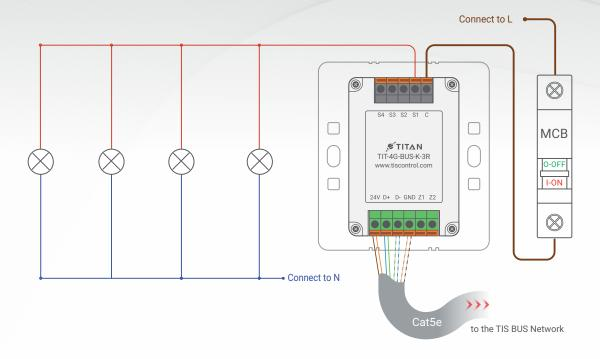
#### TOUGH Dana!

Product Diagrams V 1.2

Model: TIT-4G-BUS-K-3R







2.5 mm Electric Cable 1.5 mm Electric Cable
1.5 mm Electric Cable GND(white-orange)&(white-brown) D-(white-green)&(white-blue) Cat5e connection D+(blue-green) +24V(brown-orange)

Figure 1: TIT-4G-BUS-K-3R & Lights Connection Diagram





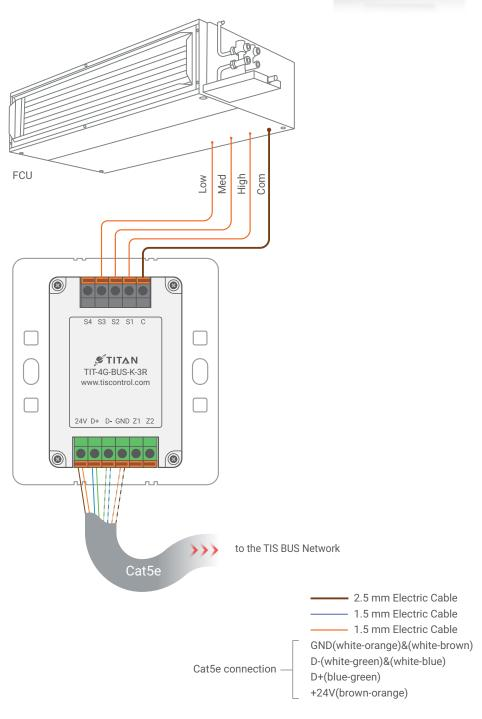


Figure 2: TIT-4G-BUS-K-3R & FCU Connection Diagram







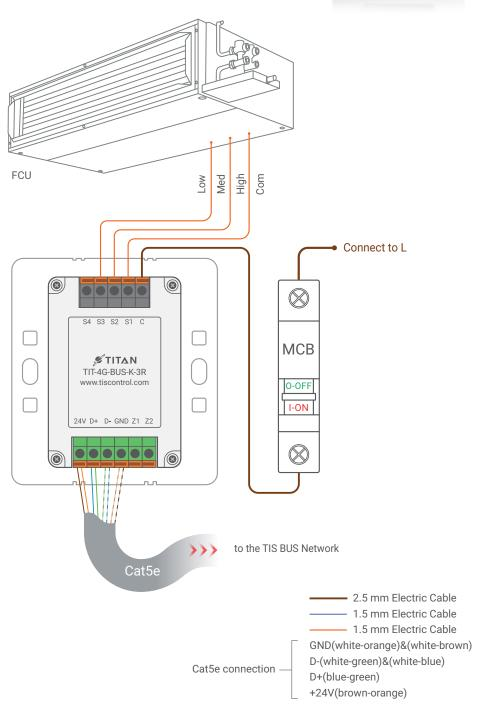
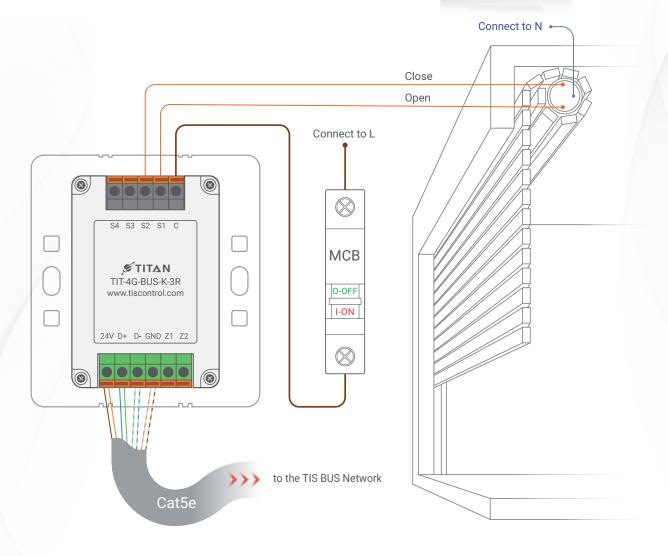


Figure 3: TIT-4G-BUS-K-3R & FCU Connection Diagram












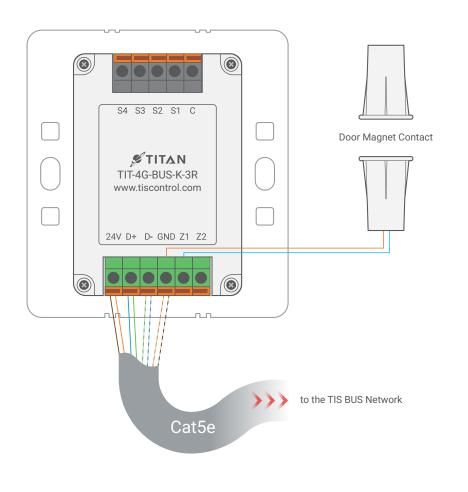
Figure 4: TIT-4G-BUS-K-3R & Motors Connection Diagram





Model: TIT-4G-BUS-K-3R





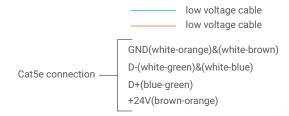


Figure 5: TIT-4G-BUS-K-3R & Magnetic Door Contact Connection Diagram







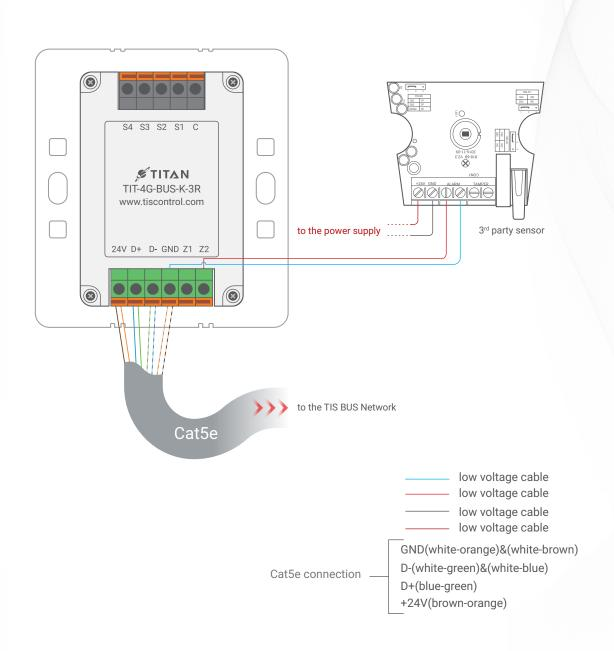


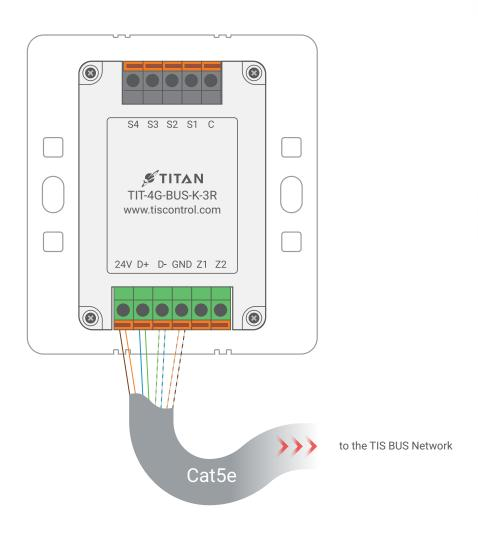
Figure 6: TIT-4G-BUS-K-3R & 3rd Party Sensor Connection Diagram





Model: TIT-4G-BUS-K-3R





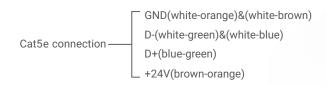


Figure 7: TIT-4G-BUS-K-3R Module's Bus Connection Color Coding



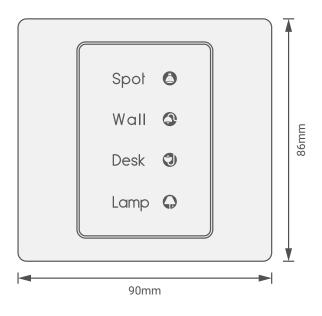
oyright © 2022 TIS, All Rights Reserved TIS CONTROL PTY LIMITED SA , AUSTRALIA

TIS CONTROL LIMITED Wanchai, Hong Kong



Model: TIT-4G-BUS-K-3R





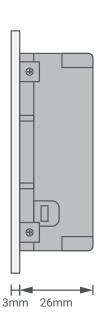


Figure 8: TIT-4G-BUS-K dimensions Diagram

