

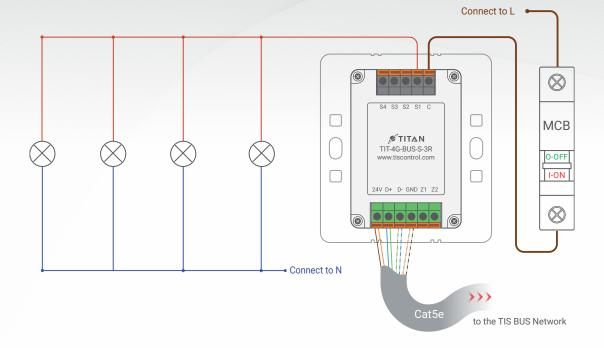
Touch Panel

Product Diagrams V 1.2

Model: TIT-4G-BUS-S-3R







2.5 mm Electric Cable 1.5 mm Electric Cable 1.5 mm Electric Cable GND(white-orange)&(white-brown) D-(white-green)&(white-blue) Cat5e connection -D+(blue-green) +24V(brown-orange)

Figure 1: TIT-4G-BUS-S-3R & Lights Connection Diagram

Touch Panel





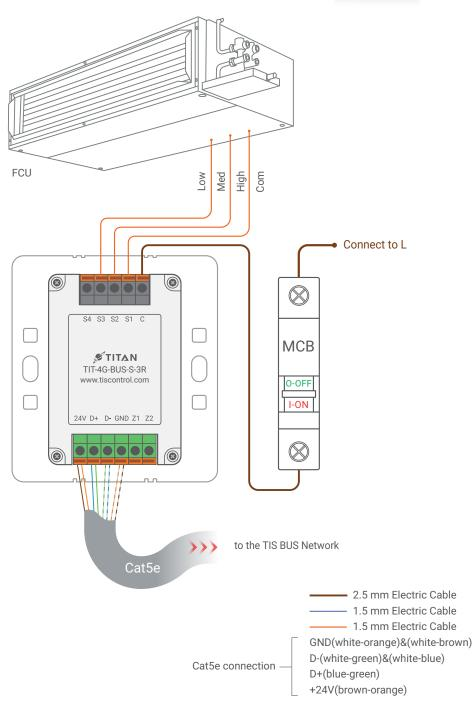


Figure 2: TIT-4G-BUS-S-3R & FCU Connection Diagram



Touch Panel





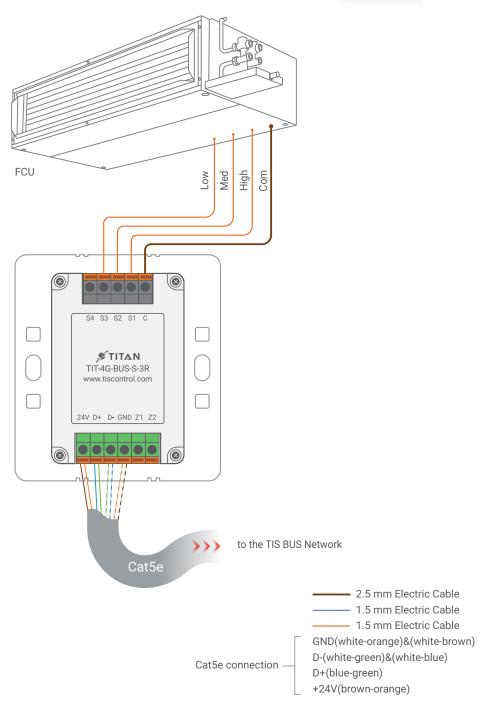


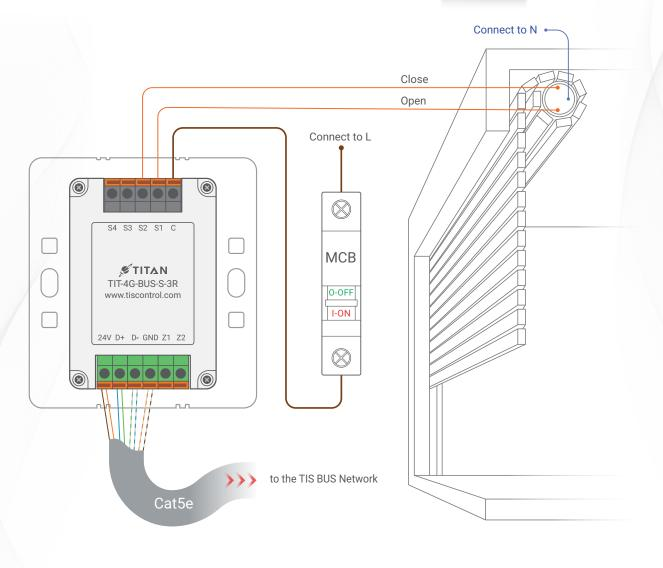
Figure 3: TIT-4G-BUS-S-3R & FCU Connection Diagram-



Touch Panel










Figure 4: TIT-4G-BUS-S-3R & Motors Connection Diagram

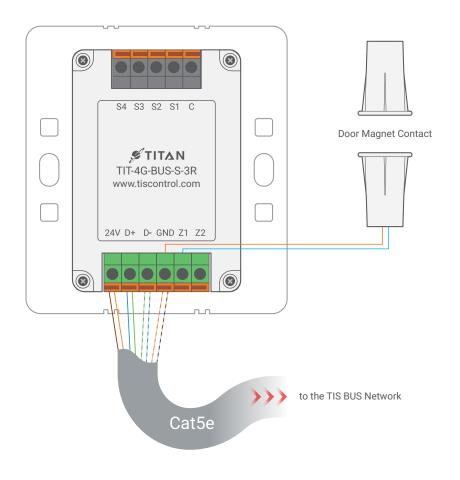


Touch Panel

Model: TIT-4G-BUS-S-3R







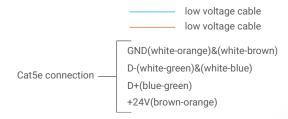


Figure 5: TIT-4G-BUS-S-3R & Magnetic Door Contact Connection Diagram



Touch Panel





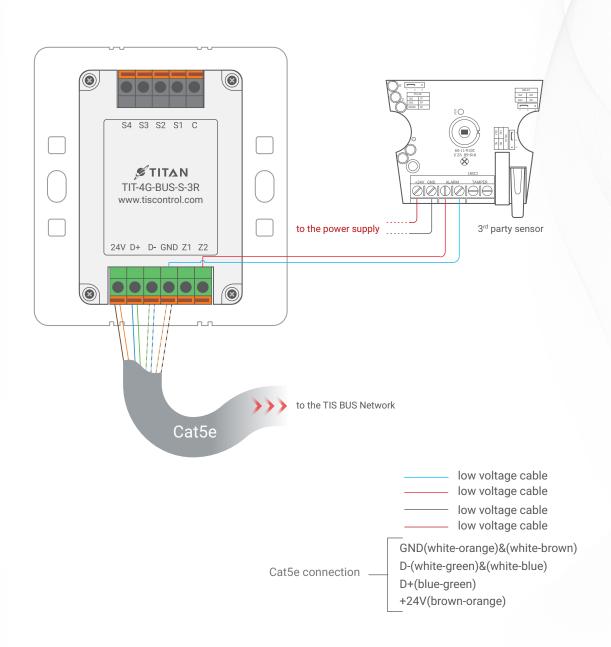


Figure 6: TIT-4G-BUS-S-3R & 3rd Party Sensor Connection Diagram

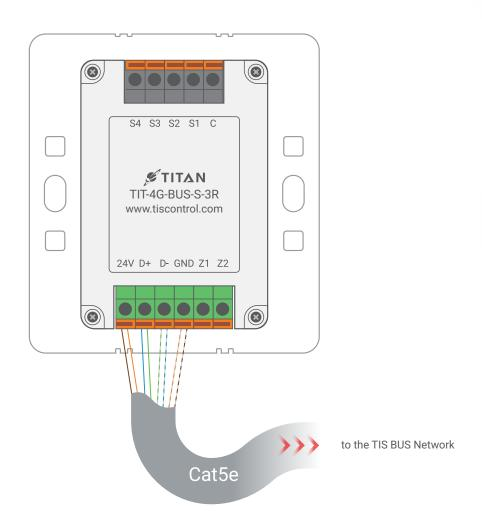


Touch Panel

Model: TIT-4G-BUS-S-3R







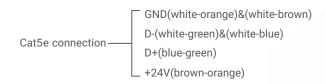


Figure 7: TIT-4G-BUS-S-3R Module's Bus Connection Color Coding

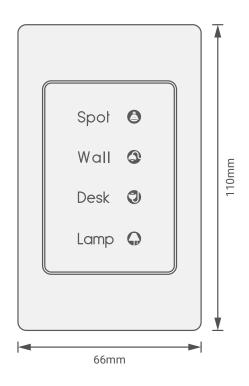


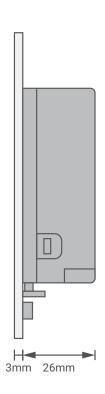
Touch Panel

Model: TIT-4G-BUS-S-3R









▲ Figure 8: TIT-4G-BUS-S-3R dimensions Diagram

