

6 Channels 3 Amps

Model: VLC-6CH-3A

Product Diagrams V 1.2







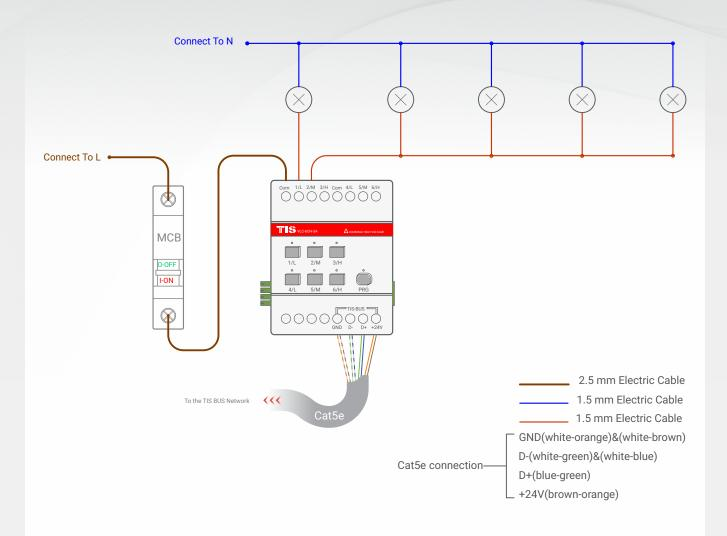


Figure 1: Lights Connection Diagram

TIIS

6 Channels 3 Amps Model: <u>VLC-6CH-3A</u>



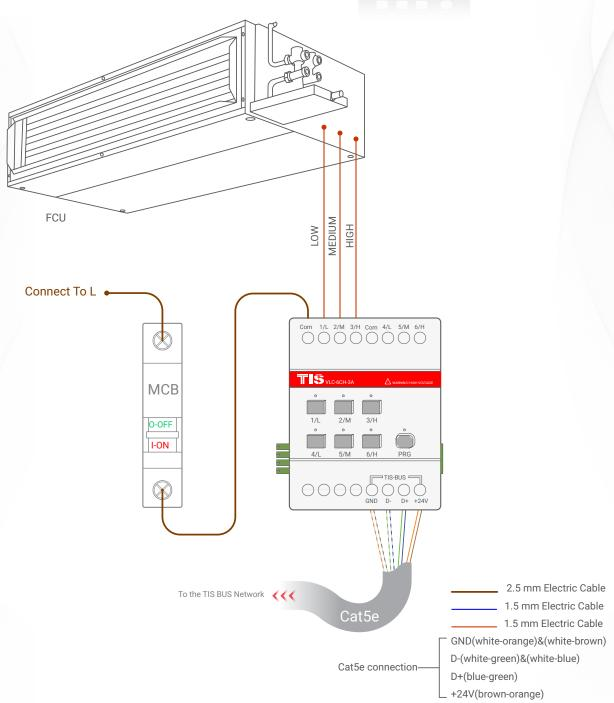


Figure 2: FCU Connection Diagram

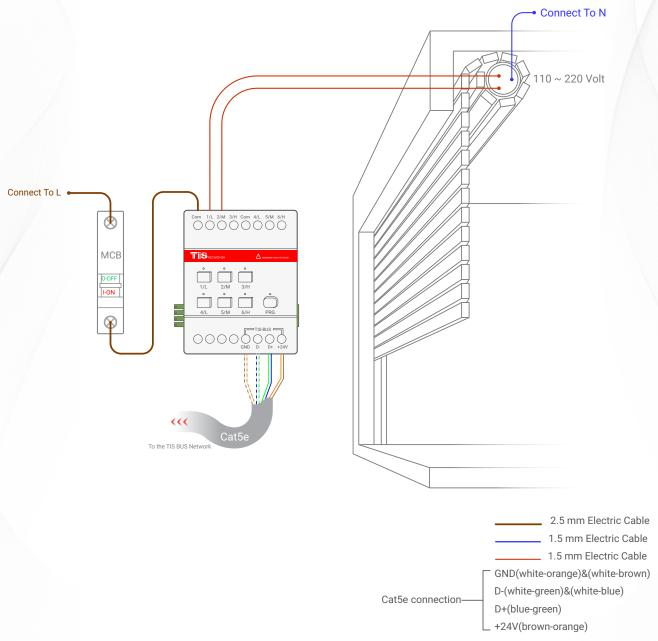


6 Channels 3 Amps Model: VLC-6CH-3A









**Figure 3: Motors Connection Diagram** 



TIIS

6 Channels 3 Amps Model: VLC-6CH-3A



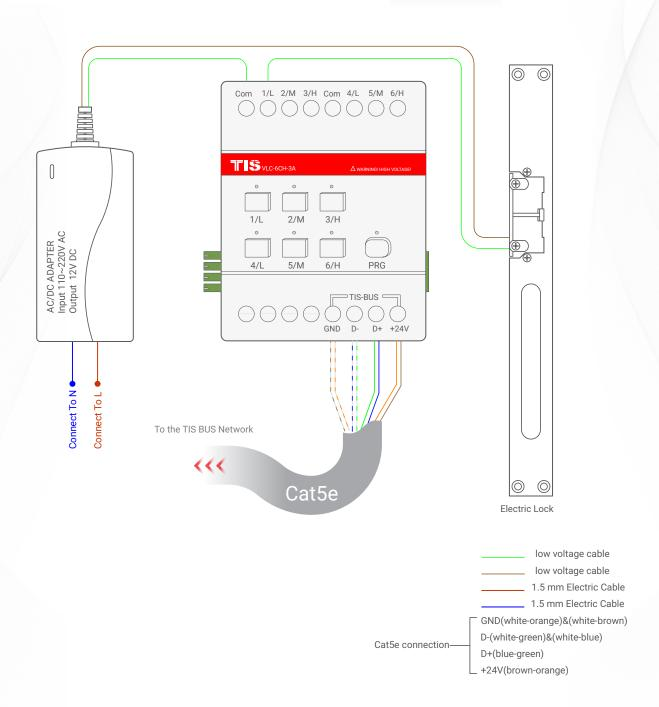


Figure 4: Electric Lock Connection Diagram



6 Channels 3 Amps Model: VLC-6CH-3A





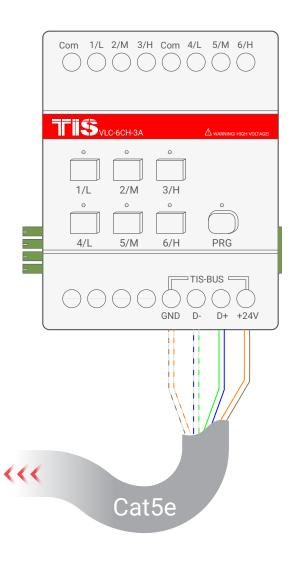


Figure 5: Module's Bus Connection Color Coding

Cat5e connection-



To the TIS BUS Network

pyright © 2022 TIS, All Rights Reserved

Logo is registered trademark of TIS CONTROL.

TIS CONTROL PTY LIMITED
SA , AUSTRALIA


GND(white-orange)&(white-brown)
D-(white-green)&(white-blue)

D+(blue-green) +24V(brown-orange)

TIIS

6 Channels 3 Amps Model: VLC-6CH-3A









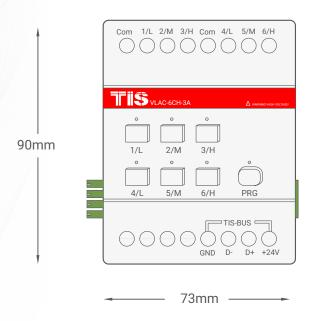
▲ Figure 6: DIN-Rail Bus Module Configuration Diagram

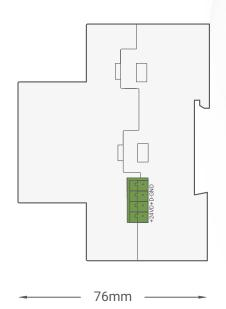


6 Channels 3 Amps Model: VLC-6CH-3A









▲ Figure 7: Module's Dimension Diagram

